KEDIA ADVISORY

DAILY COTTON REPORT

24 Jan 2025

- COTTON
- COCUDAKL
- KAPAS
- COTWASOIL

Kedia Stock & Commodities Research Pvt. Ltd.



Research Advisory | White Labelling | Digital Marketing

DAILY COTTON UPDATE

24 Jan 2025

KEDIA ADVISORY

Cotton Complex


Commodity	Expiry	Open	High	Low	Close	% Change
COTTONCANDY	31-Jan-25	53830.00	53830.00	53300.00	53330.00	-0.22
COCUDAKL	20-Feb-25	2,766.00	2,774.00	2,725.00	2,739.00	-1.05
COCUDAKL	20-Mar-25	2,799.00	2,800.00	2,756.00	2,773.00	-0.93
				•		
KAPAS	30-Apr-25	1,488.00	1,491.00	1,483.00	1,485.00	-0.30
COTWASOIL	20-Feb-25	1,215.00	1,215.00	1,200.00	1,212.50	-0.62

International Rates

Commodity	Price	Open	High	Low	% Chg
US COTTON	67.61	67.49	67.63	67.47	0.16
ZCE COTTON	13470.00	13550.00	13580.00	13400.00	-0.77
ZCE COTTON YARN	18200.00	18200.00	18200.00	18200.00	0.00

Cottoncandy prices fell by 0.22% to settle at ₹53,330 per bale, pressured by bearish projections from the WASDE report. The report estimated global cotton production for 2024/25 to rise by 1.2 million bales, reaching 117.4 million bales, driven by increased output in India and Argentina. Additionally, U.S. cotton production was revised higher to 14.3 million bales. India, the world's largest cotton producer, is expected to see imports grow significantly to 25 lakh bales in 2024/25, a rise of 9.8 lakh bales compared to the previous season. However, kapas arrivals in India's northern states have declined by 43% as of November 30, 2024, raising supply concerns. Despite higher global production, the downside in prices is limited due to strong cotton yarn demand from South Indian garment industries and robust export orders. The Cotton Association of India (CAI) has maintained its cotton pressing estimate at 302.25 lakh bales for the 2024/25 season, while consumption is pegged at 313 lakh bales. India's closing stock is expected to drop to 26.44 lakh bales by September 2025, down from 30.19 lakh bales last year. Cottoncandy is witnessing long liquidation, with open interest dropping by 15.83% to 202 contracts. Prices are supported at ₹53,150, with a break below potentially testing ₹52,960. Resistance is seen at ₹53,680, and a move above this level could lead to ₹54,020.

Disclaimer: https://tinyurl.com/KediaDisclaimer







KEDIA ADVISORY

Spot Rates

Commodity	Location	Price	% Chg
29 mm Cotton	राजकोट	25,636.60	-0.27
29 mm Cotton	कादी	25,600.40	-0.37

Open Interest Snapshot

Commodity	Expiry	% Change	% Oi Change	Oi Status
COTTONCANDY	31-Jan-25	-0.22	-15.83	Long Liquidation

Technical Chart



BUY COTTONCANDY JAN @ 53300 SL 53100 TGT 53600-53800. MCX

Indding Levels							
Commodity	Expiry	Close	R2	R 1	PP	S1	S2
COTTONCANDY	31-Jan-25	53330.00	54020.00	53680.00	53490.00	53150.00	52960.00

adina Lovala

π.

Disclaimer: https://tinyurl.com/KediaDisclaimer





Cocudaki 24 Jan 2025

KEDIA ADVISORY

Spot Rates

Commodity	Location	Price	% Chg
Cotton Seed Oilcake	आकोला	2,752.25	-0.62
Cotton Seed Oilcake	कादी	2,766.70	-0.25

Open Interest Snapshot

Commodity	Expiry	% Change	% Oi Change	Oi Status
COCUDAKL	20-Feb-25	-1.05	1.78	Fresh Selling
COCUDAKL	20-Mar-25	-0.93	14.05	Fresh Selling





BUY COCUDAKL FEB @ 2710 SL 2670 TGT 2750-2780. NCDEX


Trading Levels

Commodity	Expiry	Close	R2	R1	PP	S1	S2
COCUDAKL	20-Feb-25	2,739.00	2795.00	2746.00	2746.00	2718.00	2697.00
COCUDAKL	20-Mar-25	2,773.00	2820.00	2776.00	2776.00	2752.00	2732.00

Disclaimer: https://tinyurl.com/KediaDisclaimer



in @kediaadvisory



/kediaadvisory

KEDIA ADVISORY

Spot Rates

Commodity	Location	Price	% Chg
Kapas	राजकोट	1,418.10	-0.28
Kapas	कादी	1,425.90	-0.45

Open Interest Snapshot

Commodity	Expiry	% Change	% Oi Change	Oi Status
KAPAS	30-Apr-25	-0.30	-2.00	Long Liquidation



BUY KAPAS APR @ 1480 SL 1470 TGT 1495-1505. NCDEX


Trading Levels

Commodity	Expiry	Close	R2	R1	РР	S 1	S2
KAPAS	30-Apr-25	1,485.00	1494.00	1489.00	1486.00	1481.00	1478.00

Disclaimer: https://tinyurl.com/KediaDisclaimer



in @kediaadvisory



Cotton Wasoil 24 Jan 2025

KEDIA ADVISORY

Spot Rates

Commodity	Location	Price	% Chg	
Cotton Wash Oil - Kadi	कादी	1,211.65	0.15	

Open Interest Snapshot

Commodity	Expiry	% Change	% Oi Change	Oi Status
COTWASOIL	20-Feb-25	-0.62	85.71	Fresh Selling



SELL COTWASOIL FEB @ 1215 SL 1225 TGT 1205-1195. NCDEX

Trading Levels										
Commodity	Expiry	Close	R2	R1	PP	S 1	S2			
COTWASOIL	20-Feb-25	1,212.50	1225.00	1220.00	1210.00	1205.00	1195.00			

Disclaimer: https://tinyurl.com/KediaDisclaimer



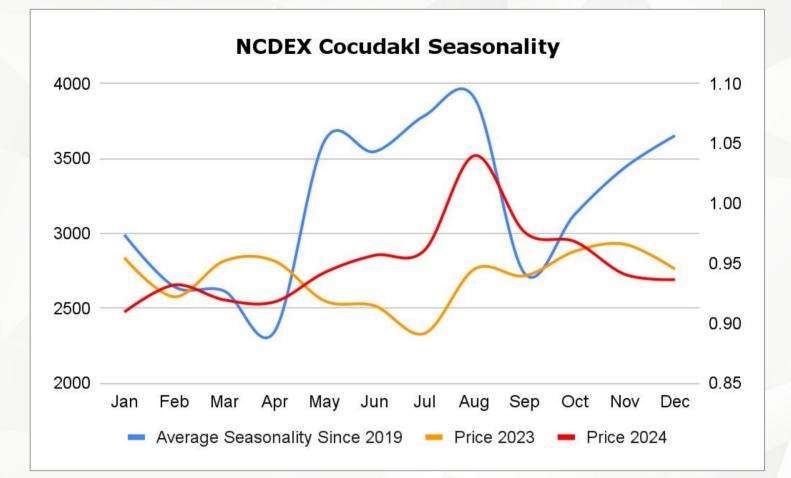
in @kediaadvisory

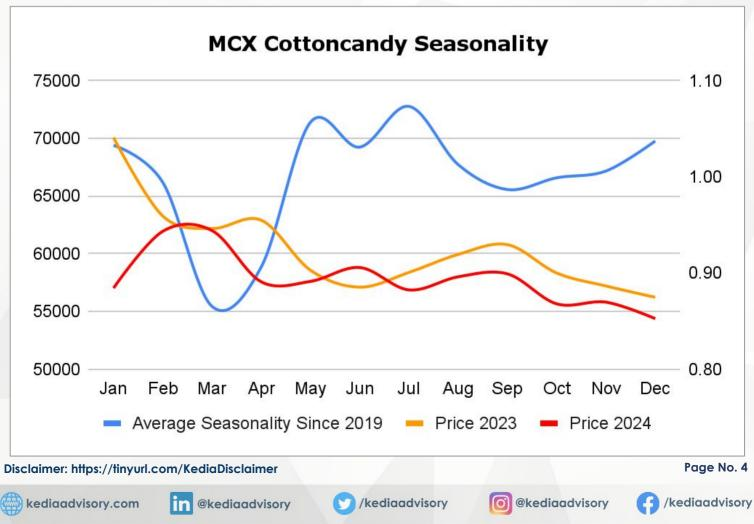




Seasonality 24 Jan 2025

KEDIA ADVISORY







DISCLAIMER

This Report is prepared and distributed by Kedia Stocks & Commodities Research Pvt Ltd. Our SEBI REGISTRATION NUMBER - INH000006156. for information purposes only. The recommendations, if any, made herein are expressions of views and/or opinions and should not be deemed or construed to be neither advice for the purpose of purchase or sale through KSCRPL nor any solicitation or offering of any investment /trading opportunity. These information/opinions/ views are not meant to serve as a professional investment guide for the readers. No action is solicited based upon the information provided herein. Recipients of this Report should rely on information/data arising out of their own investigations. Readers are advised to seek independent professional advice and arrive at an informed trading/investment decision before executing any trades or making any investments. This Report has been prepared on the basis of publicly available information, internally developed data and other sources believed by KSCRPL to be reliable. KSCRPL or its directors, employees, affiliates or representatives do not assume any responsibility for or warrant the accuracy, completeness, adequacy and reliability of such information/opinions/ views. While due care has been taken to ensure that the disclosures and opinions given are fair and reasonable, none of the directors, employees, affiliates or representatives of KSCRPL shall be liable for any direct, indirect, special, incidental, consequential, punitive or exemplary damages, including lost profits arising in any way whatsoever from the information/opinions/views contained in this Report. The possession, circulation and/or distribution of this Report may be restricted or regulated in certain jurisdictions by appropriate laws. No action has been or will be taken by KSCRPL in any jurisdiction (other than India), where any action for such purpose (s) is required. Accordingly, this Report shall not be possessed, circulated and/ or distributed in any such country or jurisdiction unless such action is in compliance with all applicable laws and regulations of such country or jurisdiction. KSCRPL requires such a recipient to inform himself about and to observe any restrictions at his own expense, without any liability to KSCRPL. Any dispute arising out of this Report shall be subject to the exclusive jurisdiction of the Courts in India.

KEDIA ADVISORY

KEDIA STOCKS & COMMODITIES RESEARCH PVT LTD

Mumbai, India SEBI REGISTRATION NUMBER - INH000006156 For more details, please contact: +91 93234 06035 / 96195 51022 Email: info@kediaadvisory.com

Regd.Off.: 1, 2, 3 & 4, 1st Floor, Tulip Bldg, Flower Valley Complex, Khadakpada Circle, Kalyan-(W), Mumbai-421301